## **CONTEXT POINT 3:**

Plants and animals regulate the concentration of gases, water and waste products of metabolism in cells and in interstitial fluid.

•		plain why the concentration of water in cells should be maintained within arrow range for optimal function.
	•	Water is essential for metabolic processes to occur – the concentration of water must be kept constant to maintain pH and substrate concentrations, as well as other conditions necessary for cellular reactions. The loss of water from cells reduces their ability to keep compounds dissolved in solution, so metabolic
		processes are significantly or even stop.
•		ter is used in homeostasis for body t maintenance such as in poration.
•		ter can I and cushion internal organs so that they are not easily naged.
•	Wat	ter is used to excrete various molecules such as u
•		eeps gas exchange surface moist such as the a so that gas exchange take place.
•		ter is a reactant in many chemical reactions, such as photosynthesis and piration. Without water these reactions would not take place.
Wat		ON 36 an essential chemical for living things. Explain why it is so important to organisms.

•	Explain why the removal of wastes is essential for continued metabolic activity.
	Some metabolic reactions produce wastes that must be removed from cells as they can harm enzymes slowing down chemical reactions, change the pH and
	interfere with the transport of substances across cell If the metabolic activity of the cell is interrupted then the cell will not function properly and the health of the organism will be compromised.
	Waste products from cellular reactions include ammonia, urea, carbon dioxide, excess
	salts, excess w and excess hydrogen ions. If left to accumulate, these wastes will eventually kill the cell.
	ESTION 37 y is waste removal essential for metabolic activity to continue?
Α	Waste products prevent the entry of essential nutrients into the cell.
В	Metabolism of waste products produces chemicals that kill cells.
С	Waste products alter the internal chemical environment of the cells and the metabolic processes would stop.
D	Retention of waste products causes cells to lose water by osmosis and they become dehydrated.
Ider	ESTION 38  Intify one waste product found in cells and explain why its removal is essential for tinued metabolic activity. (2 marks)

•	Identify the role of the kidney in the excretory system of fish and mammals.
	The kidney has two main roles. One of the kidney's roles is to maintain a stable
	concentration of water in the blood stream. This is known as
	The other is to remove waste from the body. This is known as (Note that the lungs and skin are also organs of excretion. The lungs excrete water and carbon dioxide and the skin excretes water and inorganic salts.)
	OSMOREGULATION
	Osmoregulation is the regulation or maintenance of water concentration (and hence also the concentration of salt solutes in water) in the body in order to maintain homeostasis. Water is regulated mostly by the action of the kidney and various hormones.
	EXCRETION
	Amino acids (from protein) cannot be stored in the body and are broken down
	<ul> <li>deanimated – in the liver into various forms of wastes.</li> <li>The various forms of nitrogenous wastes excreted are:</li> </ul>
	Urea (Humans)
	Uric acid (Reptiles, birds and insects)
	• (Fish and invertebrates)
	Deamination removes the amino group (the part containing nitrogen) from urea. Nitrogenous wastes are the main products excreted by the kidney. Other wastes include any drugs in the blood such as caffeine or alcohol.
he	concentration of urea changes as blood moves through the body. In which organ does concentration decrease?
A B C O	Heart Kidney Stomach Intestine

Explain why the processes of diffusion and osmosis are inadequate in removing dissolved nitrogenous wastes in some organisms.
The kidney is an essential part of excretion in some organisms because diffusion and osmosis are not adequate alone.
DIFFUSION
Diffusion is the movement of particles from an area of high concentration to an area of low concentration. No energy is required for diffusion to take place as the concentration gradient provides the means for the particles to move.
Diffusion is too and would not be adequate in multi-cellular organisms (as it is in microscopic organisms with a large SA/V ratio) where it would need to take place across
several cell membranes. It is also ns and would therefore be an ineffective filter to remove selected waste from the blood.
OSMOSIS
Osmosis is the diffusion of water across a semi-permeable The water moves from an area of high water concentration to an area of low water concentration. No energy is required for osmosis to take place as the concentration gradient provides the means for the water molecules to move.
Osmosis alone would mean that only could enter and leave the blood and solid wastes would remain in the body. This means that in humans for example, urea would not be removed from the blood.
QUESTION 40 Explain why diffusion and osmosis alone are not effective in removing dissolved nitrogenous waste in some organisms. (2 marks)

Distinguish between active and passive transport and relate these to processes occurring in the mammalian kidney.
 Explain how the processes of filtration and reabsorption in the mammalian nephron regulate body fluid composition.

### **ACTIVE TRANSPORT**

Active transport moves substances against the concentration gradient i.e. from an area of low concentration to an area of high concentration. Active transport requires the release of energy from ATP (breaking down to ADP + P) before it can take place.

#### **PASSIVE TRANSPORT**

Passive transport does not require the input of energy as the mass movement of particles is with the concentration \_\_\_\_\_\_, that is, from an area where they are high in concentration to an area where they are low in concentration.

### THE MAMMALIAN KIDNEY

The mammalian kidney uses firstly \_\_\_\_\_ and then active transport when it carries out its role of excretion of waste products from the blood.

We have two kidneys; one located each side of abdomen. The renal artery leads to the kidney. The renal vein leads away from kidney. A ureter joins each kidney to the bladder. The urethra carries urine out of the body from the bladder.

Figure 7 – Position of Kidneys

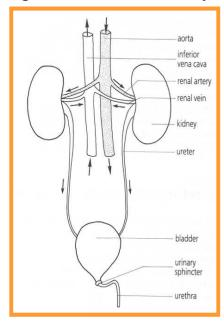
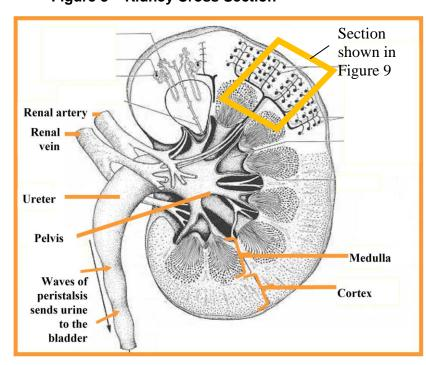


Figure 8 - Kidney Cross Section



The kidney has three main layers, the \_\_\_\_\_ on the outside (dark red), the \_\_\_\_\_ in the middle (paler colour), and the \_\_\_\_\_ in the centre (white). The \_\_\_\_\_ is the functional unit of the kidney and performs the role of 'cleaning the blood'. It does this by \_\_\_\_\_ and \_\_\_\_

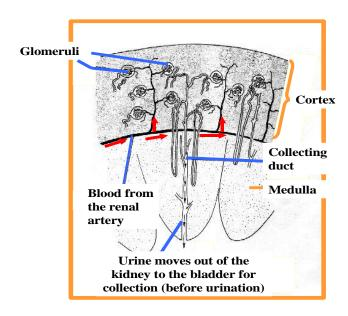


Figure 9 - Kidney Cortex showing Nephron Filtering

#### **FILTRATION**

Filtration takes place in the cortex of the kidney from the to the Bowman's \_\_. The glomerulus is a dense capillary network where blood comes in from the arteriole under pressure. Small molecules - water, urea, glucose, amino acids, ions - are forced through the wall of the capillary into the Bowman's Capsule. Large molecules and cells - red and white blood cells and large proteins - remain in circulation as they are too large to cross into the Bowman's Capsule. The molecules are therefore filtered according to their size.

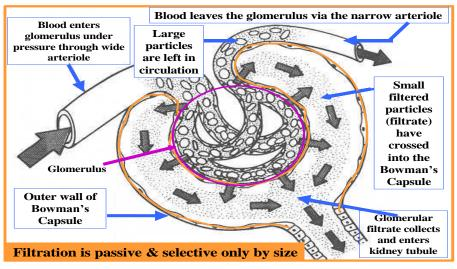
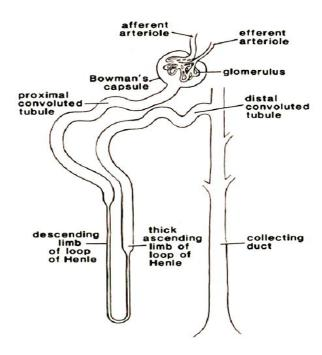


Figure 10 – The Glomerulus and Bowmans Capsule

#### **REABSORPTION**

As the filtrate passes through the kidney tubule, active reabsorption (requires energy) of useful materials – most salts, all glucose, all amino acids, some water – takes place. The materials that are not reabsorbed – such as urea – stay in the kidney tubule and leave the nephron via the collecting duct.

Figure 11 - The Nephron



### PASSIVE TRANSPORT IN THE MAMMALIAN KIDNEY

Filtration: Water, urea, glucose, amino acids, and ions move passively from the glomerulus to the Bowmans capsule during filtration.

Reabsorption: Some water, some salts and some urea moves by	
from the kidney tubule into the surrounding blood vessels during reabsorptio	n

### **ACTIVE TRANSPORT IN THE MAMMALIAN KIDNEY**

Filtration: No active transport used.

Reabsorption: Most salts, all glucose, all amino acids and some water is actively moved from the kidney tubule back into the \_\_\_\_\_\_ where it is needed. Some ions and toxins in the blood can be moved actively into the kidney tubule ready for excretion.

#### **QUESTION 41**

On the diagram of the nephron above:

- (a) Circle the area where filtration takes place.
- (b) Shade the area where reabsorption takes place.

(2 marks)

#### **QUESTION 42**

Which of the following statements best descries active transport?

- Α Active transport requires less energy than passive transport.
- В Active transport is the movement of solute from an area of high concentration to one of low concentration.
- Active transport is the movement of solute from an area of low concentration to one of С high concentration.
- D Active transport is the movement of water from an area of low solute concentration to high solute concentration through a semi-permeable membrane.

### **QUESTION 43**

Which statement best describes a function of nephrons?

- Α Filter waste products from the blood.
- В Remove carbon dioxide from the blood.
- С Collect urine from the blood.
- D Remove the waste products directly from the cells in the blood.

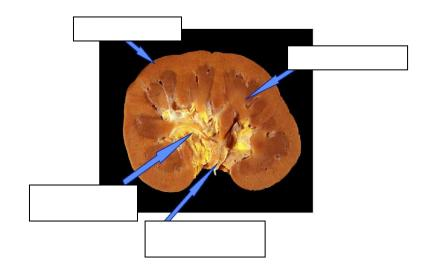
•	Perform a first-hand investigation of the structure of a mammalian kidney by dissection, use of a model or visual resource and identify the regions	
	involved in the excretion of waste products.	

### FIRST HAND INVESTIGATION

In class you will have either dissected a mammalian kidney or used a model or visual resource such as photos to identify the regions involved in excretion.

## **QUESTION 44**

Label the parts of a mammalian kidney below.



Gather, process and analyse information from secondary sources to compare the process of renal dialysis with the function of the kidney.
SECONDARY SOURCE INVESTIGATION
In class you will have gathered information from various secondary sources, extracted the information needed to compare renal dialysis with kidney function.
HAEMODIALYSIS
Haemodialysis treatment involves the person's blood being passed through a machine that contains a filter and dialysate. Blood enters the machine where urea moves by diffusion from the blood, across the filter (a semi-permeable membrane), into the dialysate. Once the blood is filtered it is returned to the person. Hemodialysis can be done at home or in a dialysis centre. Patients with renal failure are required to undertake dialysis about three times a week for 4 to 6 hours at a time.
ANALYSE
Prepare a table to compare the two processes.
QUESTION 45 Compare the process of renal dialysis with the function of the kidney. (4 marks)

Outline the role of the hormones, aldosterone and ADH (anti-diuretic hormone) in the regulation of water and salt levels in blood.
ANTI-DIURETIC HORMONE
Anti-diuretic hormone (ADH) is made in the hypothalamus and stored in the pituitary gland. It is released by the pituitary gland and travels by the bloodstream to the kidney. ADH
causes the kidney to water from the tubule back into the blood. If the body contains enough water, then little ADH is present in the blood. If the water concentration is too low, ADH is released to restore the osmotic balance. ADH increases
the of the membranes of the distal tubules and collecting ducts to water. Therefore, more water is reabsorbed.
ALDOSTERONE
Aldosterone is a steroid hormone secreted by the adrenal gland. Aldosterone's function is to
regulate the of sodium and potassium ions in the kidney. When blood pressure is low due to low sodium levels, aldosterone is released into the blood causing more sodium to be reabsorbed from the nephron to the blood. Water then flows from the nephron into the blood by osmosis. This results in an increase in blood pressure.
QUESTION 46 What is the role of ADH?
A It increases the amount of water reabsorbed in the kidney.
B It increases the amount of sugar reabsorbed in the kidney.
C It decreases the amount of water reabsorbed in the kidney.
D It decreases the amount of sugar reabsorbed in the kidney.
QUESTION 47 Name one hormone that you have studied during your course and explain its role in the regulation of water or salt levels in the blood. (5 marks)

Present information to outline the general use of hormone replacement therapy in people who cannot secrete aldosterone.
SECONDARY SOURCE INVESTIGATION
In class you may have presented information as a talk, poster, PowerPoint, summary etc on using HRT in people who cannot secrete aldosterone.
HRT FOR ALDOSTERONE
Aldosterone is a mineralocortocoid (group of hormones similar to aldosterone) which acts on the kidney to promote the reabsorption of sodium ions into the blood and excretion of potassium ion, and therefore increases the water content of the blood, maintaining normal blood pressure. People who cannot secrete aldosterone suffer from Addison's disease, and
they cannot regulate their and balance properly, causing blood volume and blood pressure to drop. Other symptoms include weight loss, fatigue and skin discolouration. By taking drugs such as Florinef to replace the aldosterone not being produced, the disease can be managed effectively. Without the replacement hormone, the low blood pressure and sodium levels, along with higher levels of potassium, can be life-threatening.
QUESTION 48 Outline the use of hormone replacement therapy in people who cannot secrete aldosterone. (4 marks)

Define enantiostasis as the maintenance of metabolic and physiological functions in response to variations in the environment and discuss its importance to estuarine organisms in maintaining appropriate salt concentrations.
ENANTIOSTASIS
Enantiostasis is applicable to any organism that lives in a environment. Estuarine fish, invertebrates and mangroves are all examples of organisms that carry out enantiostasis due to the change in salt concentration of their environment.
WHY IS IT IMPORTANT TO ESTUARINE ORGANISMS?
These organisms have to tolerate changes in salt concentration in order to survive.
maintain the concentration of their internal fluids at approximately the same level as the external environment. Organisms in rock pools are often osmoconformers. Estuarine crabs and sharks use small organic molecules such as non-essential amino acids to vary the concentrations in their cells to match the environment Osmoregulators, such as most fish, are able to control salt levels in their bodies and maintain homeostasis.
A small number of fish such as some eels and salmon can live in both freshwater and
saltwater environments. Their and kidneys function like those of freshwater fish in fresh water and saltwater fish in salt water. Salmon change their physiology before entering fresh water. In the ocean their bodies tend to dehydrate in the seawater. They constantly drink seawater, using a salt gland to extract the salt, so that they do not get dehydrated. The opposite is true in fresh water, their bodies tend to take on water and become bloated. So, in fresh water salmon stop drinking and begin to process large amounts of urine to rid their bodies of the extra water.
Salinity fluctuates for organisms on a rock platform. Many organisms seek refuge under a shell while the tide is out. Mussels close their valves and keep a salt concentration close to that of seawater in their mantle cavity.

# **QUESTION 49**

(a)	Define the term <i>enantiostasis</i> . (1 mark)		
(b)	Outline the method used by one estuarine animal to maintain appropriate internal salt concentration. (4 marks)		

Analyse information from secondary sources to compare and explain the differences in urine concentration of terrestrial mammals, marine fish and
freshwater fish.
SECONDARY SOURCE INVESTIGATION
In class you would have researched the different urine concentrations of terrestrial mammals, marine fish and freshwater fish and analysed the information by comparing it.
TERRESTRIAL MAMMALS
Terrestrial mammals are not surrounded by water so they excrete small quantities of
urine in order to conserve water.
MARINE FISH
Marine fish live in a hypertonic (high salt) environment. This means that their cells can
lose water and they are constantly at risk of They therefore produce small amounts of concentrated urine.
FRESHWATER FISH
Freshwater fish live in a hypotonic (low salt) environment. This means that their cells
gain water easily. They produce lots of urine to get rid of the excess water.
ANALYSE

Construct a table to present the information.

# **QUESTION 50**

A biologist studied the concentration of urine produced by terrestrial mammals, a fresh water fish and a marine fish. Which row of observations would be the most likely for these organisms in their natural environment?

	Terrestrial mammal	Freshwater fish	Marine fish
Α	Produces dilute urine	Produces concentrated urine	Produces dilute urine
В	Produces concentrated urine	Produces dilute urine	Produces dilute urine
С	Produces dilute urine	Produces concentrated urine	Produces concentrated urine
D	Produces concentrated urine	Produces dilute urine	Produces concentrated urine

Use available evidence to explain the relationship between the conservation of water and the production and excretion of concentrated nitrogenous wastes in					
a range of Australian insects and terrestrial mammals.					
SECONDARY SOURCE INVESTIGATION					
You should have used available evidence to explain the relationship between the conservation of water and the production and excretion of nitrogenous wastes in a range of Australian insects and terrestrial mammals.					
MAMMALS					
Australian mammals, including marsupials and monotremes, convert ammonia to					
which dissolves in water to form Urea is less toxic than ammonia, so it can stay in the body longer than ammonia. Mammals that need to conserve water produce very concentrated urine.					
INSECTS					
Australian insects convert ammonia to uric, which is not very soluble and is not toxic. This is absorbed by the Malphigian tubules, which are found between the insect's midgut and hind-gut. The low pH causes the uric acid to precipitate out as crystals. The production of uric acid as a waste molecule means that even less water is lost during excretion.					
<b>QUESTION 51</b> The Australian hopping mouse, Notomys <i>alexis</i> , is a desert animal. It produces urine that is very concentrated. Why this is an advantage?					
<ul> <li>A It needs to conserve water.</li> <li>B It is nocturnal and only drinks at dusk.</li> <li>C It has a high intake of salt in its specialised diet.</li> <li>D In needs to excrete large amounts of water to survive.</li> </ul>					
QUESTION 52					
(a) Explain the relationship between conservation of water and nitrogenous waste concentration for ONE named Australian mammal. (2 marks)					
(b) Explain the relationship between conservation of water and nitrogenous waste concentration for ONE named Australian insect. (2 marks)					

e <sup>,</sup>	rocess and analyse information from secondary sources and use available vidence to discuss processes used by different plants for salt regulation in aline environments.				
FIRST HAND INVESTIGATION					
	s or during an excursion you would have examined the structures in plants that assist regulation in saline environments.				
	play an important part in the life of an estuary as they are a nursery for fish and prevent erosion of the shoreline. Pneumatophores project up from the main and absorb oxygen from the air.				
Mangr	oves have three ways to cope with salt: Exclusion, secretion and accumulation.				
• E	xclusion – special tissues act as a barrier to salt uptake.				
•	– salt is released through special glands on the leaves and deposits are washed from the leaves during rain. E.g. Dry Mangrove and River Mangrove.				
	ccumulation – salt is accumulated in older tissue and then discarded. E.g. Milky langrove.				
Descri	be the features of a named plant found in extremely saline conditions that allows it to e. (3 marks)				
	escribe adaptations of a range of terrestrial Australian plants that assist minimising water loss.				
	REDUCED LEAVES				
	leaves such as in the Hakeas have a smaller surface area to reduce the amount of that can be lost.				
	SUNKEN STOMATES				
the sto	ni pines have their stomates in so that the humidity in the area just outside mate is more humid that in the environment. This allows transpiration to take place duced water loss.				
WAXY CUTICLE					
Many s the lea	species, such as eucalypts have a thick waxy cuticle that prevents loss from f.				

# **HAIRY LEAVES**

The paper daisy has fine hairs on the stems and leaves that trap water and increase the humidity in the area around the stomate.

LEAF CURL	
Porcupine grasses curl their leaves when it is hot so that their stomates are on the	
This helps protect the leaf from evaporation.	
CAM (CRASSULACEAN ACID METABOLISM) PLANTS	
Pig face plants close their stomata during the day decreasing transpiration. They open	
them again at night in order to take in carbon dioxide for	
QUESTION 54 Spinifiex is also called porcupine grass because its leaves can curl up into a needle sha The stomates are located in sunken grooves on the underside of the leaf and are enclo as the leaf curls up. Which process do these adaptations best reduce?  A Conduction	
B Pollination C Translocation D Transpiration	
QUESTION 55 Describe an adaptation in a named plant that minimises water loss. (2 marks)	
Perform a first-hand investigation to gather information about structures in plants that assist in the conservation of water.	
FIRST HAND INVESTIGATION	
In class or during an excursion you would have examined the structures in plants menti in the dot-point above that assist in the conservation of water.	ioned
QUESTION 56 Identify two safe work practices needed during this investigation. (2 marks)	